

# A year of

# DISRUPTION

# and opportunity in the auction market

## Which sectors have been the winners?

Investors have taken the three mantras of investing in our high yielding market to new levels - how long, how secure and what growth potential does the income have? Competition has been strongest for long income across all sectors, particularly where the rent has continued to be paid and is seen as sustainable.

This has taken convenience retail auction lot, the largest, sold and roadside particularly to new heights; sometimes even in the absence of long leases, breaking

the sacred rule of longevity of

With interest rates so low it is

has added to investors' war

be hard to price accurately.

Some of these lots have been

higher value than the typical

all but impossible to get a real

return on cash on deposit which

chests when looking at value-add

and mixed use assets which can

income.

in December was over £10m for a development play in Ruislip Manor giving investors a substantial and long term project but meagre initial yield below 4.5%.

The greater number of larger lots has increased the average lot size throughout the year to £724,000, and for the first time ever we recorded an average lot size of over £1m at our final sale of the year in December.

One of the losers this year has been retail tenant demand, and rents in the core city centre High Street are uncertain at best, and typically falling in all but the most prime locations. This acceptance by the market and pragmatism from Landlords has allowed a more realistic approach on valuation. This

has brought better liquidity and allowed Funds and Investors to divest away from retail which our cash rich buyers have been buying in their continued quest for yield. Our investors remain undaunted by lot size. With each investor having a different view on value, this raises the bar for us to interpret what buyers might

One of the joys of our market is that it is almost perfect. Whilst owners move to rebalance their portfolios, we have the buyers ready and able to take on these assets at yields reflecting the new paradiams of risk, but with perhaps a lower cost of capital.

We saw this clearly with one client selling a long held office opposite Windsor Castle at 3.5%, (£2.625m). Within a fortnight he had replaced this income for just £850,000, as he was happy with the risk/reward of 12.6%, on a retail asset in Birkenhead, let on a longer lease than his Windsor office.

COMMERCIAL AUCTION ANNUAL REVIEW 2020

There is little that hasn't been said about 2020 and the impact that the pandemic has had on society, working and shopping habits and in this market's case the ability and sometimes willingness of tenants to pay their rent.

**D**ut simply it was a year of massive disruption with few winners bar Amazon as retail sales grew overall and reached new levels online.

The Private Investor chose to be unbowed and has patiently adapted to our digital platform which arrived with 5 days' notice in March and has quickly become mainstream and allowed uninterrupted trade throughout the year.

Arguably those Investors are the ones who have benefitted from an acceleration in the pace of sales and the acceptance of the new digital sales format.

The auction market has remained active throughout the year and we added two more auctions to the calendar increasing flexibility for buyers and sellers alike. The private treaty market was in recess for many months and as a result we have doubled our market share of the sub £5m commercial market to 9% from 4.5% last year according to Co Star's latest figures.

One of the joys of our market is that it is almost perfect. Whilst owners move to rebalance their portfolios, we have the buyers ready and able to take on those assets

> The following examples and data serve to illustrate these points and more, with the Auction Team ready to delve deeper into the examples for you, so please do be in touch.

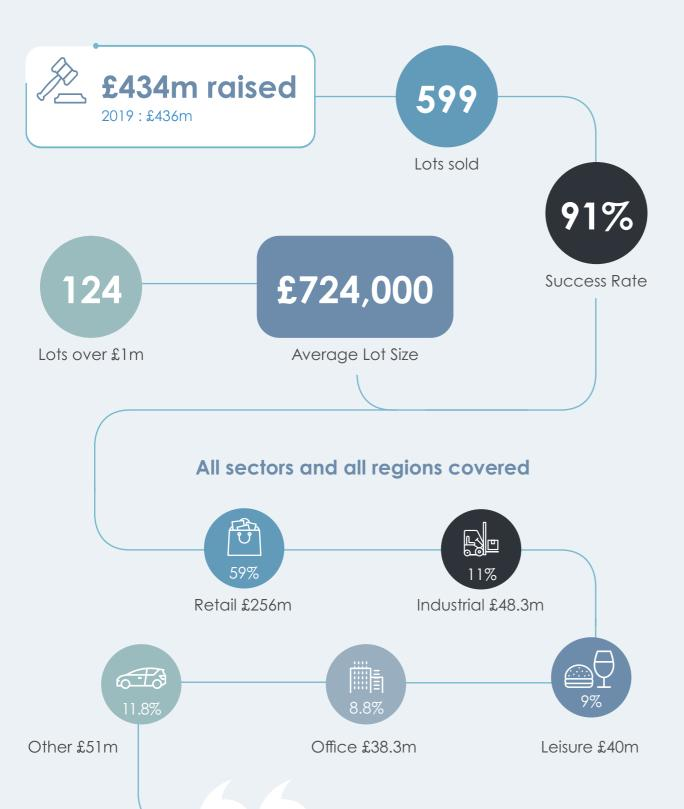
We would like to thank our clients, buyers and support teams for working wish us so patiently through this year and wish everyone good health and success in 2021.

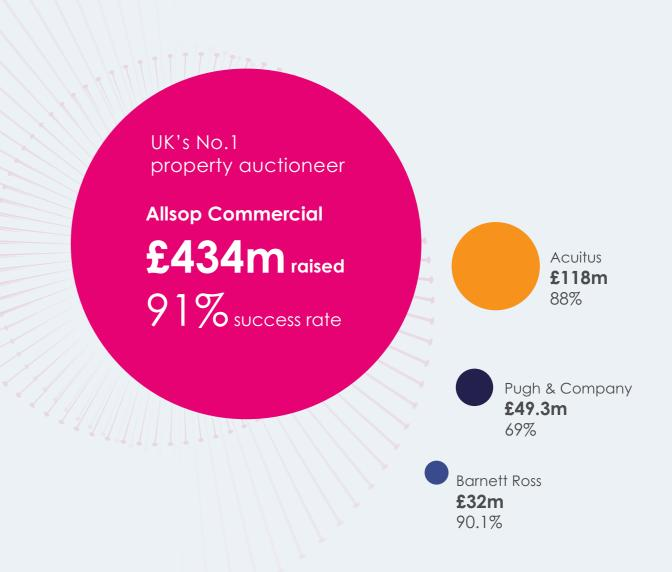


# Auction results 2020



# Commercial auction market 2020





The continued appetite for retail reflects the security of income on the one hand and opportunity for increased yield at the other end of the risk spectrum. Demand for industrial is consistently unsatisfied as yields tighten.

# Multi Million Pound Lots

Selling a lot at £7m in May endorsed the digital process and led to a year of increasing lot size. This helped achieve, for the first time, an average lot size of over £1m in our final auction of 2020. With funds and REITs needing to make more timely disposals and new capital in the market every month, we see this trend continuing into 2021.

Over £10,000,000+ (4.28% NIY)

# **Ruislip Manor**

Parade of 14 shops, 8 flats and rear land let at £479,424 p.a.






£3,600,000 (4.30% NIY)

## Lot 30 South Kensington, London

Listed four storey building comprising a Dentist and Flat separately let at £110,800 p.a.



## **Lot 19 Tottenham**

Job Centre let to the Secretary of State until 2028 at £345,858 p.a.



# Retail - Added Value

Mixed use lots in the South East have seen some of the strongest demand and lowest yields of the year, allowing investors to spread their risk, preserve capital and allow longer term growth through added value.

£3,250,000 (5.14% NIY)

## Lot 52 Streatham, London

Barclays bank and offices above let at £177,900 p.a.





### **NOVEMBER**

£6,000,000+ (4.52% NIY)

## Lots 10-19 Northwood

Entire parade of eight shops, flats and rear offices

## JULY £1.015M (7.1%)

## **Lot 19A** Christchurch

Parade of four shops and flats & garaging to the rear let at £76,000 p.a.



# Retail - High Street

Yields have moved out and the gap between the better and poorer stock widened creating opportunities for increased short term yields which have found a strong market from investors, despite the ongoing disruption to tenant demand.

### **DECEMBER**

£3,900,000 (9.95% NIY)

## Lot 15 Bromley

In town shopping centre of 8 shops and 3 office suites let at £413,382 p.a.





### DECEMBER

£3,950,000 (10.96% NIY)

## Lot 37 Chester

Three shops, one vacant, a pub and 7 flats let at £461,360 p.a.

£1.42M (18.6%)

## Lot 18 Bournemouth

Let on three historic leases at £280,000 p.a.



# Retail - Convenience Stores

This was the first sector to show real growth in 2020 as convenience shopping became ever more local. Investors are looking beyond short term break clauses as they see tremendous resilience and growth in these rental streams.

### **SEPTEMBE**

£1,425,000 (4.63% NIY)

## Lot 15 Honeybourne

Majority let to the Co Op with CPI increases on a lease expiring 2030 at £70,000 p.a.





### NOVEMBER

£1,635,000 (5.32% NIY)

## Lot 31 Gillingham

Let to the Co Op with RPI reviews on a lease expiring 2035 at £92,353 p.a.

£1.02M (5.1% NIY)

# Lot 15 Rossett, Wrexham

Let to the Co Op at £55,000 p.a. with RPI increases, until 2032.



# Retail - Suburban

Another sector that has benefitted from more localised spending, where rents have grown incrementally over time allowing businesses to grow with them. Buyers are identifying sustainability and growth potential in these modest unit rents.

### **SEPTEMBER**

£1,205,000 (5.17% NIY)

### Lot 8 **Brighton**

Let to a Costa Franchisee on a lease expiring 2029 at £65,980 p.a.





£1,330,000 (6.55% NIY)

## Lot 44 Twyford

Three shops, three flats and garages let at £92,400 p.a.

## **JUNE** £1.365M (6%)

### Lot 24 **Taunton**

Out of town parade of four shops with parking let to four tenants at £85,924 p.a.



# Offices

Three examples that show appetite for London and the South East, and how special purchasers are ready and able to compete for the best located assets. The market has also benefitted from the many conversions to residential, which reduces supply and can still offer a valuable alternative use.

Over £2,500,000 (5.57% NIY & £535 PSFT)

## Westminster, London

Listed offices and a flat let at a gross rent of £151,174 p.a.



### **NOVEMBER**

£2,625,000 (3.58% NIY & £621 PSFT)

### Lot 27 Windsor

Offices opposite Windsor Castle let at £100,000 p.a.

£1,330,000 (5.88% NIY & £232 PSFT)

## **Lot 18 Farnborough**

Offices 5,713 sq ft on 1.1 acres part vacant.



# COMMERCIAL AUCTION ANNUAL REVIEW 2020

# Review of 2020 sector by sector

# Industrial

2020 has seen the continued re-rating of this sector, no lack of buyers but a lack of supply through the auction route. Demand is stronger than ever.

## **DECEMBER**

£1,022,500 (5.41% NIY)

### **Lot 53 Sunderland**

Let to Howdens Joinery on a lease expiring 2030 at £58,500 p.a.





### **NOVEMBER**

£1,325,000 (6.75% NIY)

## Lot 32 Leicester

Multi-let estate of 38,556 sq. ft. let at £94,745 p.a.

£1,380,000 (6.25% NIY)

## **Lot 45** Mansfield

Estate of six units let at £97,720 p.a.



# Mixed use

Prices have been very strong in some cases, with investors buying at full retail price in the best locations as these examples show. This is driven by location and a ready supply of cash to invest.

£3,250,000 (5.14% NIY)

## West Hampstead, London

Hairdressing salon with three flats above let at £89,957 p.a.



### **SEPTEMBER**

£3,300,000 (7.01% NIY)

## Lot 30 **Orpington**

Entire parade of seven shops and seven maisonettes let at £246,464 p.a.

## **MARCH**

£1,365,000 (6.00% NIY)

## **Lot 85 South Norwood**

Public house and eight self contained flats let at £122,700 p.a.





# Leisure

The best leisure assets have defied the restrictions of lockdown and drawn strong competition. Where locations have allowed, prices have been underpinned by alternative use values and demand from special purchasers.

£2,860,000 (4.26% NIY)

## Lot 6 Chiswick, London

Pub let on a lease expiring 2030 with RPI reviews at £129,600 p.a.





## **SEPTEMBER**

£760,000 (5.95% NIY)

### Lot 76 Bracklesham

Pub let on a lease expiring 2033 with RPI reviews at £47,663 p.a.

£925,000 (8.00% NIY)

## **Lot 61** Tynemouth, **North Shield**

Substantial public house on the coast let on a long lease at £78,310 p.a.



# Alternatives

The key investment criteria of long sustainable income with growth potential are clear from these three examples - the private investor welcomes diversity in their portfolios, and is not restricted by sector.

### **DECEMBER**

SOLD: £1,075,000 (4.42% NIY)

### Lot 2 Cricklewood, London

Doctors Surgery let on lease expiring 2027 at £50,332.32 p.a.



### **NOVEMBER**

£1,250,000 (5.50% NIY)

### Lot 25 Huddersfield

Car park let to NCP on a new 15 year lease at £72,875 p.a.

£651,000 (6.5% NIY)

## **Lot 30 Stoke on Trent**

Children's Care home let at £45,000 p.a. on a 15 year lease with annual rent increases.



# Vacant

We believe that we will see more vacant stock on the market in 2021 and these examples show a ready market in Chelsea and a former Santander bank in Guildford, one of 14 vacant banks sold in 2020. There are other examples throughout the country where competition has been intense, and buyers have specifically cited the increasing flexibility of the Use Classes Order as an incentive to consider vacant stock.

> **SEPTEMBER** £1,217,500

> > **Lot 79** Guildford

Vacant former bank of 3,902 sq. ft. over four





£1,075,000

Lot 71 Chelsea, London

Vacant shop and ground rent above in Chelsea.

**JUNE** £813,000 (£27 PSFT)

> **Lot 11 Buxton**

Former Marks and Spencer of £27 psft.



# Long income

With negative real interest rates now a reality, buyers will compete ever harder for long dated income and this will only increase as confidence improves and cheap debt becomes a long term feature of the market. Fixed increases and CPI or RPI increases drive the competition particularly hard.

**NOVEMBER** 

£535,000 (4.64% NIY)

Southampton

Takeaway restaurant let on a long lease expiring 2039 at £26,000 p a.



**DECEMBER** £1,800,000 (4.29% NIY)

Lot 4 **Upminster, London** 

Pub let on a long lease, expiring 2072 at £82,000 p.a.

£925,000 (3.9% NIY)

> **Lot 34 Halifax**

Premier Inn Hotel let at £37,720 p.a. until 2064 on geared ground rent.



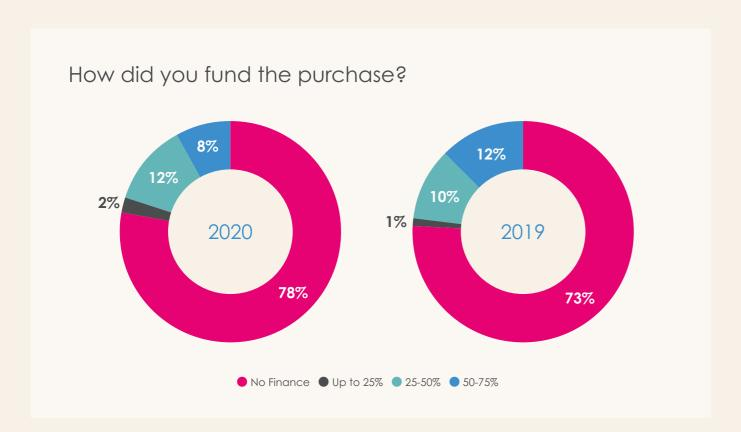
We have been running our buyers' survey since 2012, which we have enhanced with a full market survey this year, the findings for which will be published at the end of January.

This past year, the buyers' survey was completed online. Buyers happily responded providing us with some fascinating insight as to their thinking upon which we would be happy to expand.

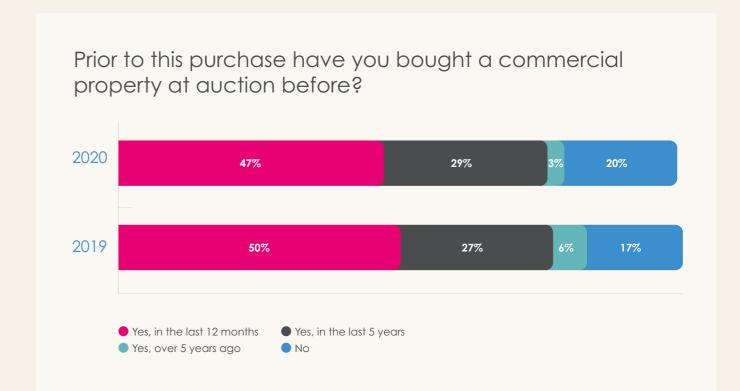
Demand amongst successful buyers to buy again within the next 12 months rose to 84% from 77% 2019 with the remaining 16% intending to buy again at auction within the next 5 years. This reflects the highest overall demand amongst buyers to buy again at auction ever recorded in this survey (100%).

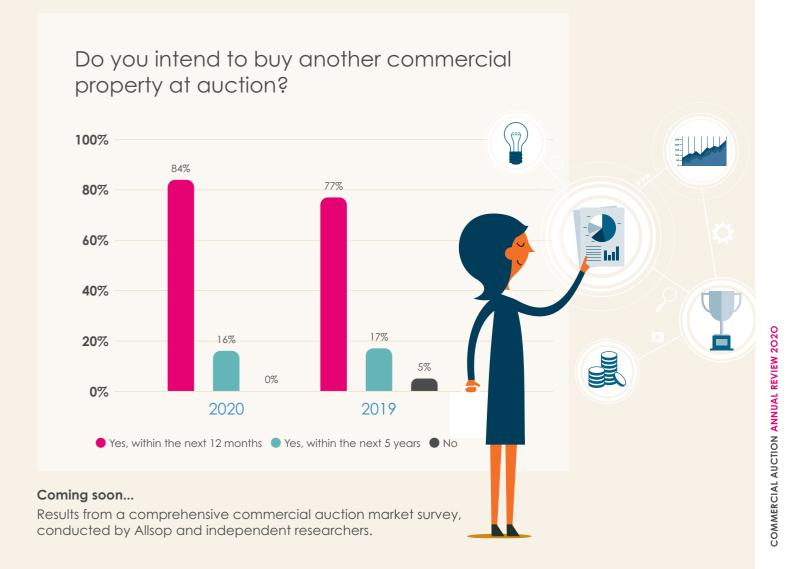
20% of buyers were new to buying commercial property at auction (17% in 2019) with 47% of buyers being regular buyers in the auction room over the past 12 months (50% in 2019). The increase in new buyers is testament to the far reaching marketing campaigns run throughout the year attracting new buyers and the take up of the digital format.

Those that were successful in buying at auction relied on existing cash reserves to fund their purchase (78% in 2020, 73% in 2019) and almost half the buyers were happy to buy nationally rather than locally, being deal driven.



Demand amongst successful buyers to buy again within the next 12 months rose to 84% from 77% to 2019.





# Looking ahead to 2021 Q1 and beyond

# A rebound year

The fuel of our market, low interest rates, looks set to continue for some time, with long term debt available at 3% fixed.

> This seems cheap, but the base rate of 0.1% may be uncharted territory adding a new dimension to assessing yields on real estate and

Buvers now trust their own instinct more than ever and rely on their own assessment of the ability of tenants to pay rent

> Buyers now trust their own instinct more than ever and rely on their own assessment of the ability of tenants to pay rent and the real estate to perform

CVAs in the retail and leisure sectors have become part of the landscape of risk and with both landlords' and tenants' arguments are now well developed.

The sale of Arcadia is going through a second round of best having already been sold. UK buyers such as Next plc, Primark and M&S plc are competing with overseas brands with Private Equity backing. The final format of this sale could signal the beginning of a more stable and positive phase for the core High

With the continued uncertainty of the pandemic, the Government has extended the Furlough scheme again and apparently, for the last time, the possession for unpaid rent. Our more recent market survey shows investors continue their long term view and are taking little heed of the pandemic.

The new flexibility in the Use Classes Order has been well received but otherwise Landlord has been left out of the list the Chancellor's schemes such

Disruption creates the sort of market where the Private Investor is at its most nimble and the auction market its most efficient

as rates holidays and direct grants. This seems unlikely to will bring opportunity for new capital as funds are squeezed and disposals will need to be breached and incomes failing to recover.

The recent arrival of the vaccines will deliver a rebound in GDP growth and consumer spending once we are all the pandemic

Canny investors will benefit from these opportunities,

The yield gap has widened between the safest and the most opportunistic income streams, and this will continue to be the case until we can detect a base

> This ongoing disruption creates the sort of market where the Private Investor is at its most nimble and the efficient so it will be a

you good health and look forward to seeing you face-to-



COMMERCIAL AUCTION ANNUAL REVIEW 2020

23

## **Residential**

Thursday 18th February 2021 Wednesday 31st March 2021 Thursday 13th May 2021 Thursday 24th June 2021 Thursday 5th August 2021 Thursday 30th September 2021 Thursday 4th November 2021 Thursday 16th December 2021

For further details on our auction sales including venue and timings please visit our website allsop.co.uk



COMMERCIAL AUCTION ANNUAL REVIEW 2020

**CLICK TO VIEW OUR RESIDENTIAL AUCTION ANNUAL REVIEW 2020** 

\*Date subject to change and alteration

# Meet the Team



Mark Gower **MRICS** Partner

DDI: 0207 543 6727 M: 07768 347518 mark.gower@allsop.co.uk



Patrick Kerr FRICS Consultant

DDI: 0207 543 6701

patrick.kerr@allsop.co.uk



Philip Parsons MRICS Partner

DDI: 0207 543 6891 M: +44 (0)7887 898305 philip.parsons@allsop.co.uk



Will Clough

MRICS Associate & Auctioneer


DDI: 0207 543 6838 M: +44 (0)7500 949587 will.clough@allsop.co.uk



Tom Hanson MRICS

Senior Surveyor

DDI: 0207 543 6807 M: +44 (0)7587 550109 tom.hanson@allsop.co.uk



Chattie Webb-Bowen

Auction Assistant

DDI: 0207 543 6824

chattie.webb-bowen@allsop.co.uk



**Annabel Wellington** Auction Assistant

DDI: 0207 543 6792

annabel.wellington@allsop.co.uk

# The team has 299 years of combined auction experience



George Walker **FRICS** Partner & Auctioneer

DDI: 0207 543 6706 M: 07768 347414 george.walker@allsop.co.uk



**Duncan Moir** 

Consultant & Auctioneer

DDI: 0207 543 6704 M: +44 (0)7836 241306 duncan.moir@allsop.co.uk



**Chris Childs** MRICS

Partner

M: 0207 543 6817 M: +44 (0)7818 087990 chris.childs@allsop.co.uk



Ben Hodge **MRICS** 

Associate

DDI: 0207 543 6831 M: +44 (0)7818 628348 ben.hodge@allsop.co.uk



Josh Ware Graduate Surveyor

DDI: 0207 543 6798 M: +44 (0)7425 862796 iosh.ware@allsop.co.uk



Charlotte Sloan Auction Assistant

DDI: 0207 543 6705

charlotte.sloan@allsop.co.uk



Alex Neil MRICS

Partner

Partner

DDI: 0207 543 6895 M: 07766 415284 alex.neil@allsop.co.uk



Gregor Campbell MRICS

DDI: 0207 543 6703 M: 07721 919742 gregor.campbell@allsop.co.uk



Jonathan Wright MRICS Partner

DDI: 0207 543 6725 M: 07764755610 jonathan.wright@allsop.co.uk



Doug Guild **MRICS** 

Senior Surveyor DDI: 0207 543 6890 M: +44 (0)7745 536150 doug.guild@allsop.co.uk



Ben Kanerick Student Surveyor

DDI: 0207 543 6881 ben.kanerick@allsop.co.uk



Sabine Friedrich Auction Assistant

DDI: 0207 543 6852

sabine.friedrich@allsop.co.uk





### Contacts

### Head office:

33 Wigmore Street, London W1U 1BZ

Tel: +44 (0)20 7437 6977

### City office:

2 Copthall Avenue, London EC2R 7DA Tel: +44 (0)20 7588 4433

### Leeds office:

8th Floor, Platform, New Station Street, Leeds LS1 4JB Tel: +44 (0)113 236 6677

